

Artwork © Sara Acton




# DinoSaur Day Out








- 1 X DINOSAUR COLOURING IN
- 2 X DINOSAUR DRAWING ACTIVITIES
- 1 X MAKE A DINOSAUR TERRARIUM
- 1 X DINOSAUR PLAYING CARDS















## Did you know the stegosaurus had spectacular bony plates running down its back and was as big as a bus?



#### What is this T-REX doing on his DAY OUT?

Is he enjoying an icecream or gobbling up a hamburger? Add drawings of your own to the picture.





# Design your own TinoSaur



Draw a pict	ture of your	dinosaur	
-------------	--------------	----------	--

What is your dinosaur called?

What does your dinosaur eat? Is it a herbivore or a carnivore?

Where does your dinosaur live? In the sea or on land? Can it fly?

How does your dinosaur protect itself? Does it have plates, a horn or spikes?

Is it feathery, smooth or scaly?

Is your dinosaur teeny tiny or as BIG as a bus?















# How to make a DinoSaur Terrarium

#### You will need:

A jar


Some sand, pebbles, rocks or beads

Moss, shells, twigs and leaves to decorate

Mini toy dinosaurs


- 1. Cover the bottom of the jar with sand, rocks, pebbles or beads.
- 2. Decorate with things you can find such as moss, shells and twigs to make your dinosaur habitat.
- 3. Add a mini dinosaur toy or two.








### DINOSAUR PLAYING CARDS


PRINT X 3 ON TO CARD AND CUT OUT TO PLAY DINOSAUR SNAP OR A MEMORY GAME OF PAIRS














































WALKER BOOKS Artwork © Sara Acton